Republic of Panama Superintendency of Banks

RULE No. 001-2014¹ (dated 18 March 2014)

"Whereby the Rules for the Standardization of Personal and Commercial Checks in Panama are provided"

THE BOARD OF DIRECTORS

In use of its legal powers, and

CONSIDERING:

That due to the issuance of Decree Law 2 dated 22 February 2008, the Executive Branch reedited Decree Law 9 dated 26 February 1998 and all of its amendments as a sole text, and that this text was approved by means of Executive Decree 52 dated 30 April 2008, hereinafter referred to as the Banking Law;

That pursuant to the provisions of paragraph 1 of Article 5 of the Banking Law, safeguarding the soundness and efficiency of the banking system is an objective of the Superintendency of Banks;

That pursuant to the provisions of paragraph 5 of Article 11 of the Banking Law, approving, within the administrative sphere, the interpretation and scope of the legal provisions and regulations on banking matters, is among the technical duties of the Board of Directors;

That given the importance of the check within the banking system, the standardization of personal and commercial checks in Panama provides greater security, enables bank staff to detect check fraud and permits accurate, appropriate and safe check processing;

That during the Board of Directors' working sessions it became obvious that it was necessary and advisable to set rules and standards that banks must meet when issuing checks, in order to reduce the risks inherent in using this payment instrument.

RESOLVES:

CHAPTER I GENERAL OUTLINES

ARTICLE 1. SCOPE OF APPLICATION. The provisions herein will be applicable to state-owned and general license banks.

ARTICLE 2. DEFINITIONS. For the purposes of this Rule, the following concepts will be understood as meaning:

- 1. **MAGNETIC INK CHARACTER RECOGNITION or MICR:** A character-recognition technology printed with magnetic ink.
- 2. **MICR E-13B:** The standard font for numeric characters printed with magnetic ink, as defined by the American National Standards Institute (ANSI) and the American

Ref. No.: SG-TRAD-201400311 Prepared by: S. Lara Date: April 3, 2014

_

Amended by Rule 10-2014 dated 14 October 2014, Rule 8-2015 dated 16 June 2015 and Rule 7-2017 dated 1 August 2017.

Banking Association (ABA). The font consists of fourteen (14) characters: ten (10) numeric characters, ranging from 0 to 9, and four (4) special characters.

- 3. **ANSI:** The American National Standards Institute. It is the organization responsible for standardizing the technical terminology, measurement units, etc. in the United States of America. It sets the standards for the banking industry.
- 4. **MICR Area:** An area with a clear background and a minimum height of 15.88mm (5/8"), located at the bottom of the document.
- 5. **ASC X9:** The Standards Committee responsible for establishing and maintaining MICR E-13B standards.
- 6. **Field:** A specific area consisting of one or more positions representing a unit of information.
- 7. Character: A graphic form that represents a letter, a number, a sign or a symbol.
- 8. **Encoding:** The process whereby MICR characters are printed on a payment document.
- 9. **Ink density:** The relative darkness of the printed character, affecting the amount of magnetic ink applied.
- 10. MICR Line: An area for encoding E-13B magnetic characters.

ARTICLE 3. MEASURES FOR CHECK STANDARDIZATION. Without prejudice to applying other safety measures, banks must ensure that checks contain, as a minimum, the characteristics and standards described herein.

ARTICLE 4. RESPONSIBILITIES OF BANKS WITH REGARD TO MEASURES FOR CHECKS STANDARDIZATION. Banks that outsource check-printing services must ensure that the contracted printing company meets the standards established herein.

CHAPTER II FEATURES OF THE CHECK

ARTICLE 5. CHECK SIZE. Checks must be rectangular. Standardized check sizes for personal and commercial checks are:

- Two (2) sizes for personal checks:
 - 1.1. Standard personal check: width 152.4 mm (6") and height 69.85 mm (23/4").
 - 1.2. Extended personal check: 185.74 mm (7 5/16") and height 69.85 mm (23/4").
- 2. One (1) size for commercial checks and cashier's checks: width 185.74 mm (7 5/16") and height 92.96 mm (3 2/3").

The union of the check body and stub should be perforated.

ARTICLE 6. DESIGN AND FEATURES OF THE FRONT OF THE CHECK. When printing checks, banks must ensure that the front of the check contains the following elements:

 Accountholder name and account number: The location of the accountholder's name and account number will be standardized at the top left of the check for personal and commercial checks.

- 2. **Bank name:** The logo and bank name or any other important data for the bank (e.g. State check expiration date) must be at the bottom left of the check, above the clear band (free space) for printing magnetic characters.
- 3. **Check number:** The check number must be at the top right and must agree with the check number on the magnetic line. It must consist of Arabic numerals or digits consistent with the size of the check, completing the number with zeroes to the left.
- 4. **Date:** The date must be written in Arabic numbers in the following format: two characters for the day, two characters for the month and four characters for the year (DD/MM/AAAA). It must be arranged in boxes separating each digit and must have written and visible instructions for the order of the numbers.
- 5. **Beneficiary:** The beginning of the line for writing the beneficiary's name must read: "Pay to the order of."
- 6. Value or amount of the check in numbers: The field for the amount must be to the right of the beneficiary field and must consist of a uniform box. Currency symbols (B/. and \$) must be in Arial font and written in sizes 8 and 6, respectively, and located to the left of the box.
- 7. **Amount of the check written in words:** The line for writing the amount of the check in words must be immediately under the beneficiary field, run from end to end of the check and include the description "**The sum of:.**" The end of the line must include the following description: "BALBOAS and US DOLLARS" in Arial font and written in sizes 7 and 5.5, respectively.
- 8. **Magnetic character or MICR line:** There must be a 15.88 millimeter (5/8 inches) band along the bottom margin of the check, used exclusively for printing magnetic characters. The area must be totally free of any magnetic material except MICR characters and the specifications will conform to the provisions of Annex I of this Rule.
- 9. **Signature(s):** The space for signatures must be indicated by a line that will be located at the bottom right of the check (above the MICR line). The space for the signature(s) must not interfere with the area destined for magnetic characters.
- 10. Frame: Checks must not bear ornamental borders or framing.
- 11. **Printer's mark:** The printing company must place a printer's mark on the lower right margin, above the free line and below the signature line.
- 12. **Background colors:** Check colors must not interfere with the legibility of the key information printed or written on the original document or any copy thereof, whether microfilm, image or photocopy. Check colors must be pastels. White coloring is prohibited.
- 13. Logos on the check: Bank and company color logos will be allowed.
- 14. **Positions for each field/box:** The location of areas on the front and back of the check must conform to the instructions in Annex II.

ARTICLE 7. DESIGN OF THE BACK OF THE CHECK. When printing checks, banks must ensure that the back of the check contains the following elements:

- 1. **Check endorsement:** Checks must have a reserved area on the back not greater than thirty percent (30%) of the check size. This section will be for the exclusive use of the check bearer for endorsing the check to be cashed.
- 2. **Space for stamps:** Remaining space reserved for pertinent stamps.

Rule No. 001-2014 Page 4 of 14

ARTICLE 8. PAPER MANUFACTURING FEATURES. Banks must ensure that the paper used for printing checks meets the conditions necessary for automatic document processing according to the provisions of Annex II herein.

CHAPTER III FINAL PROVISIONS

ARTICLE 9. PENALTIES FOR NONCOMPLIANCE. Failure to comply with the provisions herein will be penalized pursuant to the provisions of Title IV of the Banking Law.

ARTICLE 10². ENTRY INTO FORCE. ENTRY INTO FORCE. This Rule shall become effective on the first (1st) of February two thousand sixteen (2016). Notwithstanding the above, checks printed before the entry into force of this standards required herein may continue to be used for an additional twenty-four (24) –month period, i.e. until the first (1st) of February two thousand eighteen (2018).

Given in the city of Panama on the eighteenth (18th) day of March, two thousand fourteen (2014).

LET IT BE KNOWN, PUBLISHED AND ENFORCED.

ANNEX I3

MAGNETIC CHARACTER OR MICR LINE

Magnetic characters must be encoded using magnetic ink or magnetic toner. Its application and density on the surface of the document and its distribution within the outline of each character must be uniform, enabling an adequate reading by electronic check processing systems (ANSI X9.27).

The MICR line has 53 positions for extended-size personal checks and commercial checks, and 43 positions for standard-size personal checks, numbered from right to left. It is encoded 4.8 mm (3/16") from the bottom edge of the check, starting 7.9 mm (5/16") from the right edge, and there must be 6.4 mm (1/4") of free space on the check's left edge (ANSI X9.13).

Each E13-B font character is designed to occupy horizontal and vertical zones of 0.33 mm (0.013"). The minimum character width is 1.3 mm (0.052") (for characters 1 and 2) and the maximum is 2.3 mm (0.091") (for characters 0, 8 and symbols).

All characters have a height of 3 mm (0.117") except the ON-US symbol. The ON-US symbol has a height of 2.3 mm (0.091").

Encoded information on the MICR line is divided into four fields that represent specific information. Each field is identified by its position and the symbols used therein.

The formats for the MICR line are described in the following reference tables:

_

² Amended by Article 2 of Rule 10-2014 dated 14 October 2014, Article 1 of Rule 8-2015 dated 16 June 2015 and Article 1 of Rule 7-2017 dated 1 August 2017.

³ Amended by Article 2 of Rule 10-2014 dated 14 October 2014.

MAGNETIC LINE FORMAT FOR STANDARD-SIZE PERSONAL CHECKS

Name	Format	Position		Longth	Field Description
		From	То	Length	Field Description
ON-US	VD for Check number	14	14	1	Responsibility (ON-US): Consists
	Check number	15	20	6	of the account number, the check
	ON-US symbol	21	21	1	number, the verification digit for
	VD for Account Number	22	22	1	the account and the verification
	Account number	23	34	12	digit for the check. The account
	Field total	14	34	21	number and verification digit number are separated by the check number and the check verification digit by the ON-US symbol.
TRANSIT	TRANSIT symbol	36	36	1	TRANSIT: Consists of the financial
	VD for Financial Institution Number	37	37	1	entity number assigned by the Clearing House and the verification digit of the financial institution. The TRANSIT field is delimited at each end by the
	Financial Institution Number	38	40	3	
	TRANSIT Symbol	41	41	1	
	Field total	36	41	6	TRANSIT symbol.

MAGNETIC LINE FORMAT FOR EXTENDED-SIZE PERSONAL CHECKS AND COMMERCIAL CHECKS

Name	Format	Position		Longth	Field Description
		From	То	Length	Field Description
ON-US	ON-US symbol	14	14	1	Responsibility (ON-US): Consists
	VD for Account Number	15	15	1	of the account number and the
	Account number	16	32	17	verification digit for the account number. The account number and verification digit for the account number are preceded by the ON- US symbol.
	Field total	14	32	19	
TRANSIT	TRANSIT symbol	34	34	1	TRANSIT: Consists of the financial entity number assigned by the Clearing House and the verification digit of the financial institution. The TRANSIT field is
	VD for Financial Institution Number	35	35	1	
	Financial Institution Number	36	38	3	
	TRANSIT Symbol	39	39	1	delimited at each end by the
	Field total	34	39	6	TRANSIT symbol.
AUXILIARY ON-US	ON-US Symbol	41	41	1	Auxiliary responsibility (AUXILIARY ON-US): Contains the
	VD for Check Number	42	42	1	check number and the verification
	Check Number	43	51	9	digit for the check number. The
	ON-US Symbol	52	52	1	AUXILIARY ON-US field is
	Field total	41	52	12	delimited at each end by the ON-US symbol.

Rule No. 001-2014 Page 6 of 14

ANNEX II⁴ CHECK CHARACTERISTICS

I. Paper manufacturing features

- 1. Weight: 90 grams/m2 with a tolerance of ±5%.
- 2. Thickness: The thickness may vary for the same paper weight. Optimum 112um, minimum 107um and maximum 117um.
- 3. Stiffness: The capacity of the paper to resist deformation when subjected to stress: minimum DM 200, minimum DT 88.
- 4. Fiber direction: When the paper is cut, the fibers should run parallel to the longest side of the finished sheet. Long grain is recommended.
- 5. Humidity: The amount of humidity in the paper, expressed as a percentage of its weight. Optimum 32% RH, Minimum 24% RH, Maximum 40% RH.
- Tear strength: The median strength in grams necessary to tear the paper. This
 measure is used to prove that the paper is suitable for use in transportation and
 sorting systems. Optimum DM 441mN, minimum DM 294 mN, maximum DM
 637 mN.
- 7. Softness or roughness: The smoothness of the surface of the paper and the degree of uniformity. Optimum Sheffield units 130, minimum 105, maximum 155.

II. Paper security features

- 1. Duotone, private, custom-made printing company watermark.
- 2. Invisible fluorescent optical threads.
- 3. Visible colored threads or planchets.
- 4. Reaction of the paper pulp to hypochlorite, polar (alcohols, acetones, etc.) and non-polar (petroleum) solvents.
- 5. The paper must have a protective surface treatment that resists scraping and erasures and leaves signs of any attempt at alteration on the paper itself. Products such as Toner Grip, Laser Lock and Secur Laser can be used to protect laser-printed variable information.

III. Minimum printing security features

- 1. Security background printing in invisible fluorescent ink over the entire check, verifiable with an ultraviolet lamp.
- 2. Security watermark printed in fugitive ink. It must be a pastel or soft tone that will allow conversion to a binary image but that will not impede reading the check's content. This background must react to mechanical erasures by detaching itself from the paper, permitting detection of the alteration of the document. Printed background must be patterned, in pastel colors, using 15%, 20%, 25%, and 30% percentages, with 133 raster lines. Background must be even, with no design.
- 3. Red penetrating magnetic ink for printing the MICR line (indispensable feature for commercial checks).
- 4. Penetrating ink for printing Arabic numbers for check numbering (indispensable feature for commercial checks).
- 5. Security inks:
 - Fugitive, water-soluble or bleeding inks. Inks that bleed, run, disappear or are diluted by attempts at erasure by friction must be used to print check backgrounds.
 - b. Fluorescent inks. Inks visible and/or invisible to natural light but emitting ultraviolet radiation when exposed to this type of light (i.e., changing color or becoming visible when submitted to ultraviolet light) must be used. They must be used to print in areas at risk for alterations (amount, signature, beneficiary, and amount in letters and numbers), and, consequently, must be sensitive to mechanical erasure.

⁴ Amended by Article 3 of Rule 10-2014 dated 14 October 2014.

Rule No. 001-2014 Page 7 of 14

c. Ink for numbering. To be used principally for printing check numbers. It must hinder tampering by erasure or overwriting. It must be penetrating or protected by fixers, anchors and/or special coatings.

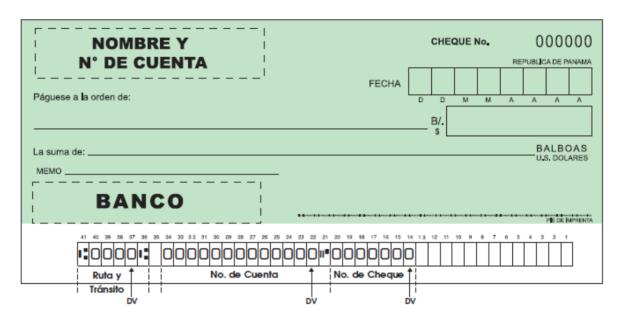
IV. Check scanning features

Checks must comply with the ANSI X9.7 Standard recommendations that describe the requirements for the background and the location of the numerical amount field, to ensure that the process of capture and conversion to a binary image picks up only the document's essential information.


V. Check design

1. Personal standard check

1.1. Front of the check



1.2. Back of the check



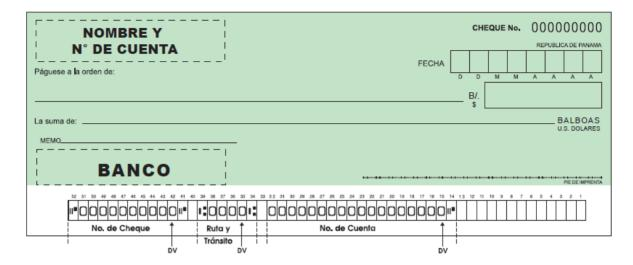
1.3. Positions and dimensions

a. CHECK No.: Font: Arial, bold, size 7. Text located 63 mm from the bottom edge and 30 mm from the right edge of the check.

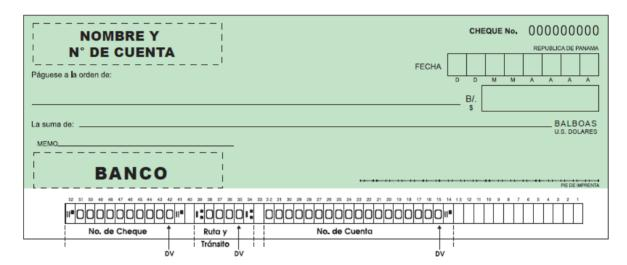
- b. REPUBLIC OF PANAMA: Font: Arial, normal, size 5. Text located 58 mm from the bottom edge and 3 mm from the right edge of the check.
- c. DATE: Font: Arial, normal, size 7. Text located 52 mm from the bottom edge and 53 mm from the right edge of the check.
 - (a) The box must be 48 mm wide and 7 mm high. Each inner box must be 6 mm wide and 7 mm high.
 - (b) It must be located 50 mm from the bottom edge and 3 mm from the right edge of the check.
- d. The box for the amount in numbers must be 38 mm wide and 8 mm high.
 - (a) It must be located 39 mm from the bottom edge and 3 mm from the right edge of the check.
- e. PAY TO THE ORDER OF: Font: Arial, normal, size 7.
 - (a) The text must be located 48 mm from the bottom edge and 124 mm from the right edge of the check.
 - (b) The line must start 41 mm from the check's bottom edge and 46 mm from the check's right edge, and must be 103 mm long.
- f. THE AMOUNT OF: Font: Arial, normal, size 7.
 - (a) Text located 34 mm from the bottom edge and 136 mm from the right edge of the check.
 - (b) The line must be located 34 mm from the check's bottom edge and 18 mm from the check's right edge, and must be 117 mm long.
- g. MEMO: Font: Arial, normal, size 6.
 - (a) Text located 29 mm from the bottom edge and 142 mm from the right edge of the check.
 - (b) The line must be located 29 mm from the check's bottom edge and 85 mm from the check's right edge, and must be 56 mm long.
- h. The signature line: Must be located 18 mm from the bottom edge and 3 mm from the right edge of the check. It must be 77 mm long.
- i. Client customizing: The customized name, account number or any other client information must be in a 13 mm x 60 mm space at the top left corner of the check.
- j. Bank logo and customizing: The bank logo must be in an 11 mm x 60 mm space on the left edge and 15.88 mm from the bottom edge of the check (above the blank space or free space for printing magnetic characters).

2. Extended personal check

2.1. Front of the check



2.2. Back of the check



2.3. Positions and dimensions

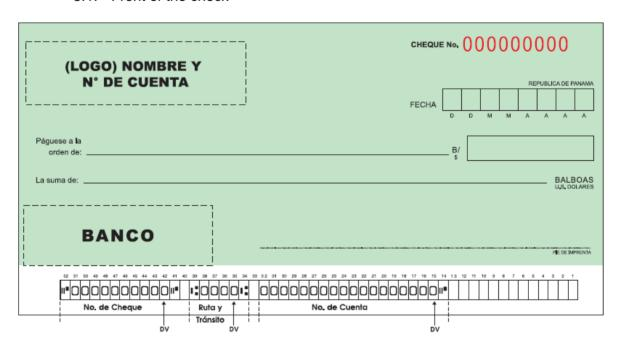
- a. CHECK No.: Font: Arial, bold, size 7. Text located 64 mm from the bottom edge and 29 mm from the right edge of the check.
- b. REPUBLIC OF PANAMA: Font: Arial, normal, size 5. Text located 59 mm from the bottom edge and 3 mm from the right edge of the check.
- c. DATE: Font: Arial, normal, size 7. Text located 53 mm from the bottom edge and 53 mm from the right edge of the check.
 - (a) The box must be 48 mm wide and 7 mm high. Each inner box must be 6 mm wide and 7 mm high.
 - (b) It must be located 51 mm from the bottom edge and 3 mm from right edge of the check.
- d. The box for the amount in numbers must be 37 mm wide and 8 mm high.
 - (a) It must be located 40 mm from the bottom edge and 3 mm the right edge of the check.
- e. PAY TO THE ORDER OF: Font: Arial, normal, size 7.
 - (a) The text must be located 50 mm from the bottom edge and 158 mm from the right edge of the check.

Rule No. 001-2014 Page 10 of 14

- (b) The line must start 42 mm from check's bottom edge and 47 mm from the check's right edge, and must be 137 mm long.
- f. THE AMOUNT OF: Font: Arial, normal, size 7.
 - (a) Text located 35 mm from the bottom edge and 170 mm from the right edge of the check.
 - (b) The line must be located 35 mm from the check's bottom edge and 18 mm from the check's right edge, and must be 150 mm long.
- g. MEMO: Font Arial, normal, size 6.
 - (a) Text located 29 mm from the bottom edge and 175 mm from the right edge of the check.
 - (b) The line must be located 29 mm from the check's bottom edge and 119 mm from the check's right edge, and must be 56 mm long.
- h. The signature line: Must be located 18 mm from the bottom edge and 3 mm from the right edge of the check. It must be 76 mm long.
- i. Client customizing: The customized name, account number or any other client information must be in a 13 mm x 60 mm space at the top left corner of the check.
- j. Bank logo and customizing: The bank logo must be in an 11 mm x 60 mm space at the left edge of the check and 15.88 mm from the bottom edge of the check (above the blank space or free space for printing magnetic characters).


3. Commercial check:

3.1. Front of the check



3.2. Back of the check

Rule No. 001-2014 Page 11 of 14



3.3. Positions and dimensions:

- a. CHECK No.: Font: Arial, bold, size 7. Text located 85 mm from the bottom edge and 46 mm from the right edge of the check.
- b. REPUBLIC OF PANAMA: Font: Arial, normal, size 5. Text located 73 mm from the bottom edge and 3 mm from the right edge of the check.
- c. DATE: Font: Arial, normal, size 7. Text located 66 mm from the bottom edge and 53 mm from the right edge of the check.
 - (a) The box must be 48 mm wide and 7 mm high. Each inner box must be 6 mm wide and 7 mm high.
 - (b) It must be located 65 mm from the bottom edge and 3 mm from right edge of the check.
- d. The box for the amount in numbers must be 40 mm wide and 8 mm high.
 - (a) It must be located 49 mm from the bottom edge and 3 mm from the right edge of the check.
- e. PAY TO THE ORDER OF: Font: Arial, normal, size 7.
 - (a) The text "PAY TO THE" must be located 54 mm from the bottom edge and 166 mm from the right edge of the check.
 - (b) The text "ORDER OF" must be located 51 mm from the bottom edge and 166 mm from the right edge of the check.
 - (c) The line must be located 51 mm from the bottom edge and 49 mm from the right edge of the check, and must be 115 mm long.
- f. THE AMOUNT OF: Font: Arial, normal, size 7.
 - (a) Text located 42 mm from the bottom edge and 167 mm from the right edge of the check.
 - (b) The line must be located 42 mm from the bottom edge and 18 mm from the right edge of the check, and must be 147 mm long.

TRANSLATION

Rule No. 001-2014 Page 12 of 14

- g. The signature line must be located 21 mm from the bottom edge and 4 mm from the right edge of the check. It must be 105 mm long.
- h. Client customizing: The customized name, account number or any other client information must be in a 20 mm x 70 mm space at the top left corner of the check.
- i. Bank logo and customizing: The bank logo must be in a 19 mm x 60 mm space at the left edge of the check and 15.88 mm from the bottom edge of the check (above the blank space or free space) for printing magnetic characters).